12-1044





# **UPS12-475MRX**

**Valve Regulated Lead Acid Battery** 

**Designed for UPS Standby Power Applications.** 



#### **APPLICATIONS**

- Data Centers
- · Network Operations Centers
- · Industrial Process Control Facilities
- · Internet Housing Sites
- · Semiconductor Manufacturing
- · Banks & Financial Markets
- · Power Generation Plants
- · Hospitals & Testing Laboratories
- Emergency 911 Response Centers

#### **FEATURES & BENEFITS**

- 10 year design life @ 25°C
- Absorbent Glass Mat (AGM) technology for efficient gas recombination of up to 99% and freedom from electrolyte maintenance.
- 3 Year Warranty (refer Dynasty warranty card, 41-9027)
- Patented Long Life Alloy having the lowest calcium levels in the industry minimizing grid growth, reducing gassing, and extending battery life.
- Patented UL Recognized Flamearresting vents in each cell for safety and long life.
- Designed with the same recombination, thermal runaway prevention, gassing and flame retardant characteristics of the Bellcore 4228 compliant Dynasty Telecom products.
- Flame retardant polypropylene case and cover compliant with UL94V-2

- Proprietary Fixed Orifice Plate Pasting technology applying active materials on both sides of the grid for consistent cell-to-cell performance, higher capacity and uniform grid protection.
- Thermally welded case-to-cover bond to eliminate leakage.
- Can be operated in any orientation. Upright, side or end mounting recommended.
- Not restricted for air transport Complies with IATA/ICAO Special Provisions A67.
- Not restricted for surface transport -Classified as non-hazardous material as related to DOT-CFR Title 49 parts 171-189.
- Not restricted for water transport -Classified as non-hazardous material per IMDG Amendment 27.

#### **TECHNICAL DATA**

	Constant Power Discharge Ratings - Watts per Cell @ 25°C (77°F)										20 hour	IEC Rating:
Model		Operating Time (in minutes) to 1.67 Volts per Cell										
Wodei	5	10	15	20	30	40	45	50	60	90	VPC @ 25°C	to 1.80 VPC @ 20°C
UPS12-475MRX	784	622	475	385	286	237	213	199	172	120	115 AH	103 AH

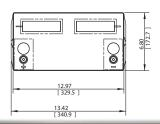
Cells Per Unit	Voltage Per Unit	Weight (Kg)	1 Min Current to 1.75VPC (Amps)	Short Circuit Current (Amps)	Internal Resistance (mOhms)
6	12.98	38	670	3350	3.77

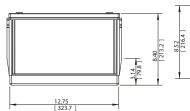


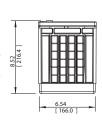
## **SPECIFICATIONS**

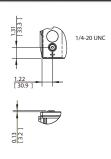
Operating Temperature Range with temperature compensation	Discharge: -40°F (-40°C) to +160°F (71°C) Charge: -10°F (-23°C) to +140°F (60°C)					
Nominal Operating Temperature Range	+74°F (23°C) to +80°F (27°C)					
Recommended Maximum Charging Current Limit	C/5 amperes @ 20hr rate					
Float Charging Voltage	13.65 ± 0.15 VDC average per 12V unit					
Maximum AC Ripple (Charger)	0.5% RMS or 1.5% P-P of float charge voltage recommended for best results.  Max voltage allowed = 1.4% RMS (4% P-P) Max current allowed = C/20					
Self Discharge	Battery can be stored up to 6 months at 77°F (25°C) before a freshening charge is required. Batteries stored at temperatures greater than 77°F (25°C) will require recharge sooner than batteries stored at lower temperatures. See C&D brochure 41-7272, Self-Discharge and Inventory Control for details.					
Equalize charge and cycle service voltage	14.40 to 14.80 VDC average per 12V unit @ 77°F (25°C)					
Terminal	Threaded copper alloy insert terminal to accept 1/4-20 UNC bolt.					
Terminal Hardware Initial Torque	110 inlbs. (12.4 N-m)					











# **CONSTANT POWER DISCHARGE RATINGS**

Constant Power Discharge Ratings - Watts Per Cell @ 20°C (68°F)												
Operating Time To End Voltage (in minutes)												
End Point												
Volts/Cell	5	10	15	20	30	40	45	50	60	90		
1.75	684	541	415	341	260	218	197	186	163	113		
1.70	713	568	432	354	267	223	201	189	164	114		
1.67	737	585	447	362	271	225	203	190	165	115		
1.65	743	596	450	366	273	227	204	192	166	115		

	Constant Power Discharge Ratings - Watts Per Cell @ 77°F (25°C)											
Operating Time To End Voltage (in minutes)												
End Point	End Point											
Volts/Cell	5	10	15	20	30	40	45	50	60	90		
1.75	728	575	441	362	275	230	207	194	169	118		
1.70	759	604	460	375	282	234	210	197	171	119		
1.67	784	622	475	385	286	237	213	199	172	120		
1.65	790	634	479	388	289	239	214	200	173	120		

### **CONSTANT CURRENT DISCHARGE RATINGS**

	Constant Current Discharge Ratings - Amperes @ 20°C (68°F)											
Operating Time To End Point Voltage (in hours)												
End Point	End Point											
Volts/Cell	1	2	3	5	8	10	12	20	24			
1.85	78.2	42.0	29.2	18.5	12.1	9.96	8.45	5.33	4.52			
1.80	82.3	44.1	30.6	19.3	12.6	10.4	8.77	5.52	4.68			
1.75	83.1	45.1	31.3	19.7	12.8	10.5	8.92	5.60	4.74			

	Constant Current Discharge Ratings - Amperes @ 77°F (25°C)										
Operating Time To End Point Voltage (in hours)											
End Point	End Point										
Volts/Cell	1	2	3	5	8	10	12	20	24		
1.85	81.5	43.6	30.3	19.1	12.5	10.2	8.67	5.47	4.64		
1.80	85.7	45.8	31.7	19.9	13.0	10.6	9.00	5.66	4.80		
1.75	86.6	46.9	32.4	20.3	13.2	10.8	9.15	5.74	4.86		